

**BUY?**  
**SELL?**  
**HOLD?**

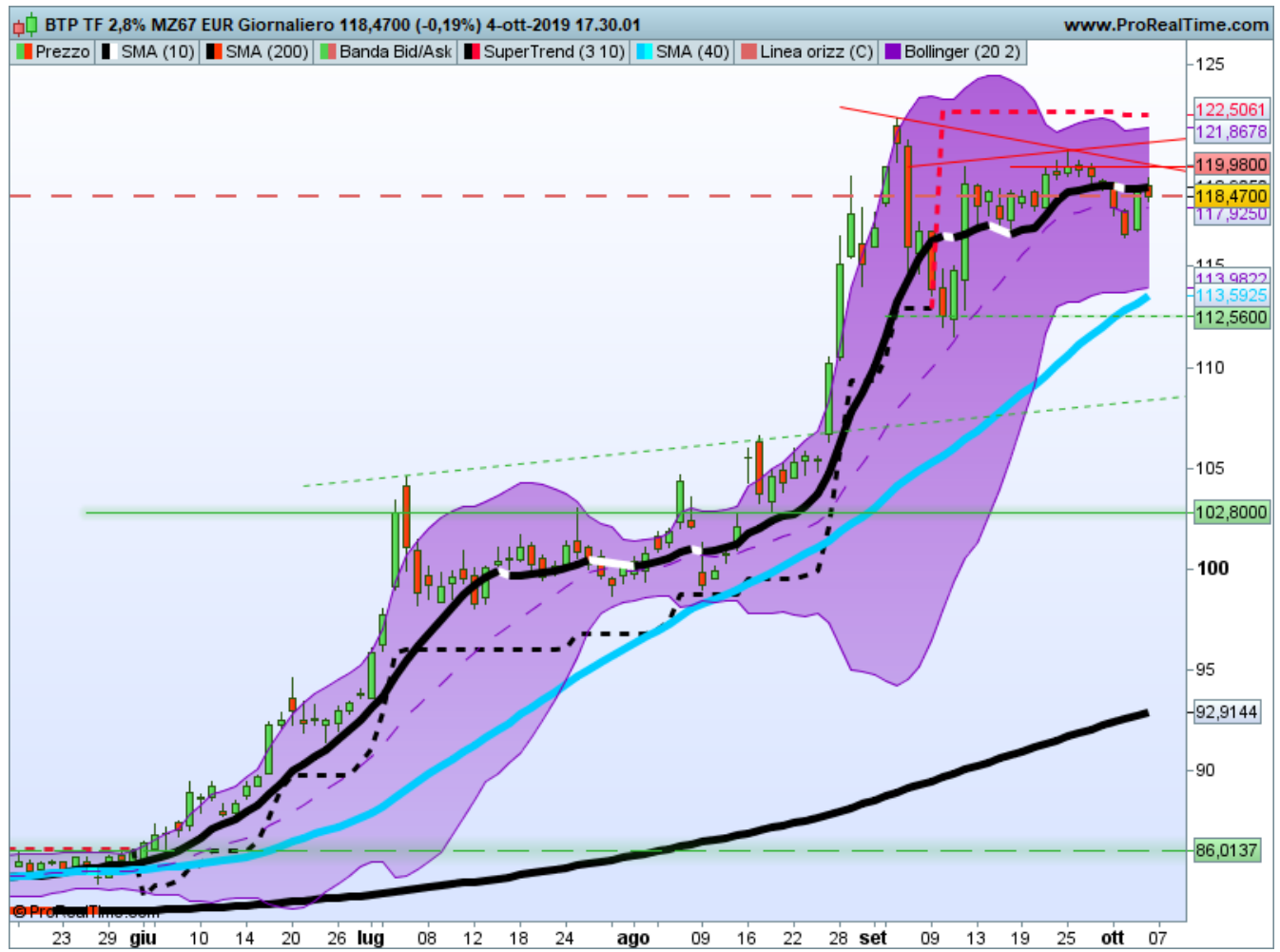


**Rendimenti medi dei bond quotati su Borsa Italiana**

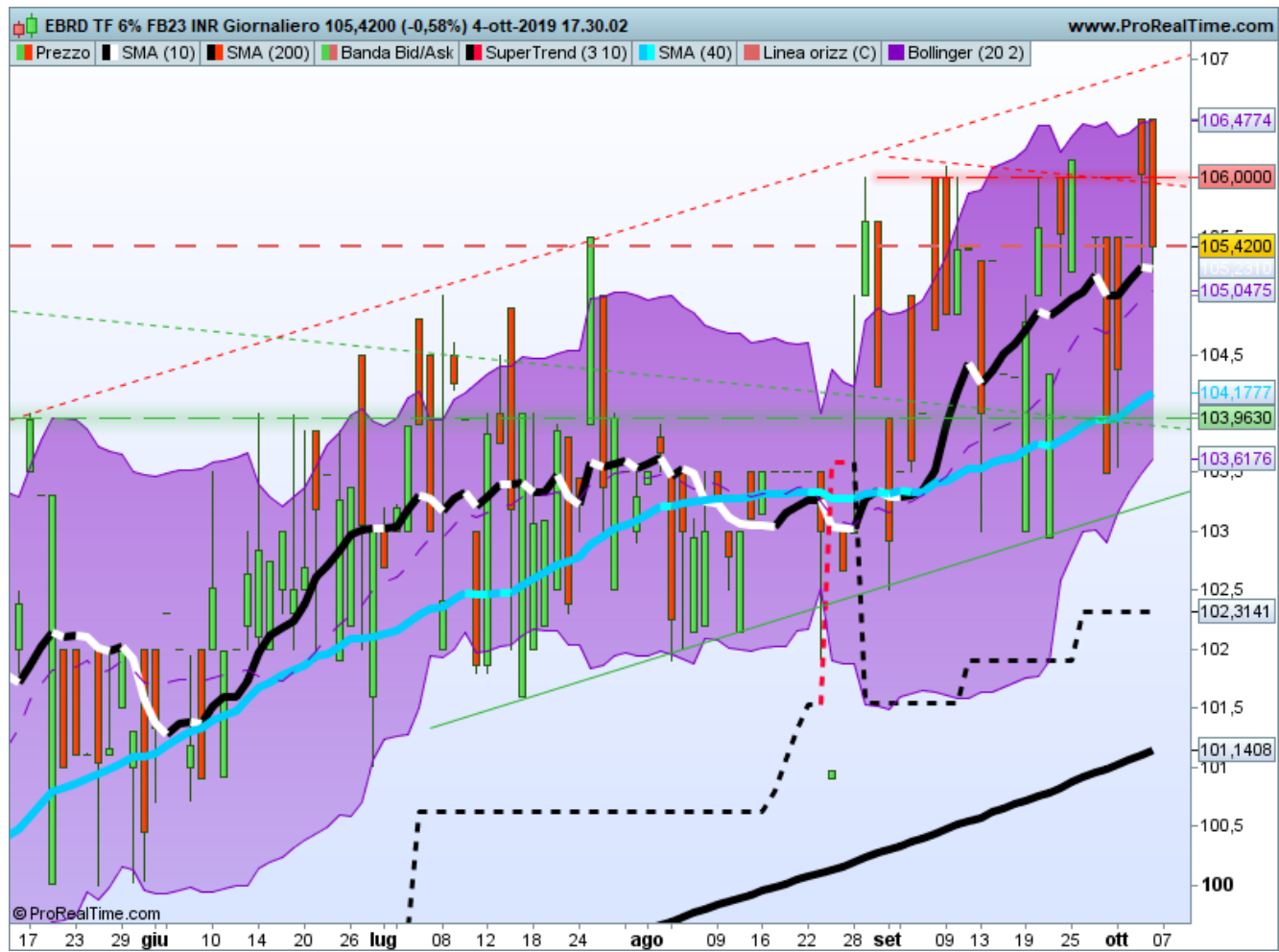
<b>Aud / Dollaro australiano</b>	<b>1,5%</b>
<b>Brl / Real brasiliano</b>	<b>4,2%</b>
<b>Cad / Dollaro canadese</b>	<b>1,5%</b>
<b>Idr / Rupia indonesiana</b>	<b>5,5%</b>
<b>Inr / Rupia indonesiana</b>	<b>4,2%</b>
<b>Mxn / Peso messicano</b>	<b>6,8%</b>
<b>Nzd / Dollaro neozelandese</b>	<b>1,1%</b>
<b>Pln / Zloty polacco</b>	<b>1,2%</b>
<b>Rub / Rublo russo</b>	<b>5,8%</b>
<b>Try / Lira turca</b>	<b>11,5%</b>
<b>Zar / Rand sudafricano</b>	<b>6,6%</b>

**E l'Usd?**

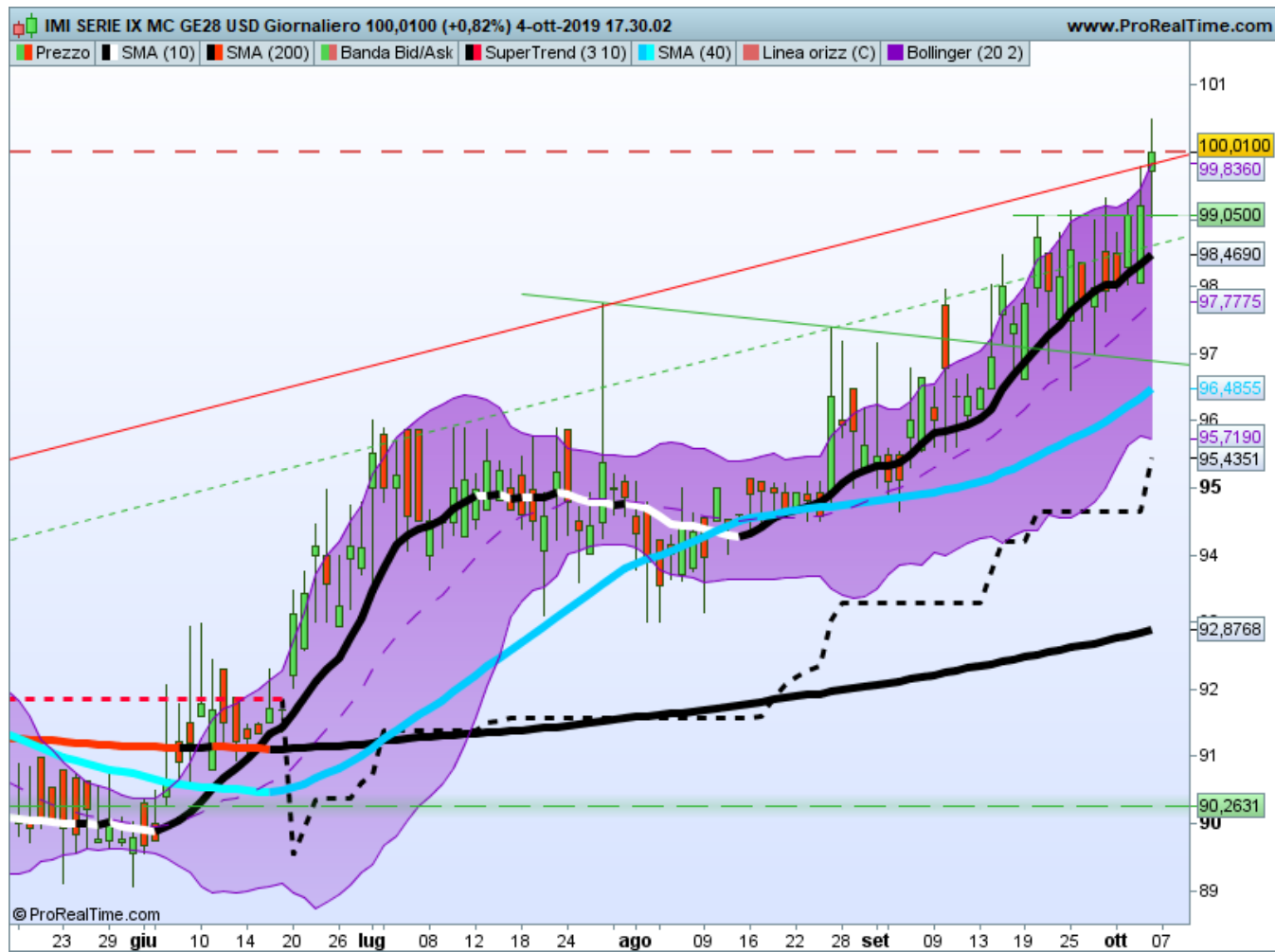
Btp 2,8% 2067



## Ebrd 6% 2023 in rupie indiane



## Imi tasso misto 2028 in dollari Usa



## ▶▶▶▶ Pagina 5

### Le nuove emissioni

The screenshot displays the cbonds.com website interface. The top navigation bar includes links for App, Google, Quotes, UBS Login, Borsa Italiana, EuroTLX, Investing, Lombard, Trend, MF, Indici bond, Importati (1), and Altri Preferiti. The main content area is divided into several sections:

- Market news:** A list of recent bond issues, including Citigroup, Concorde Capital Research, PepsiCo, D.R. Horton, CubeSmart, and Toronto-Dominion Bank.
- Yield curve:** A line graph showing the yield curve for USA, USD, Cbonds Estimate, and Domestic Bonds. The x-axis represents Duration (years) from 0 to 20, and the y-axis represents Yield (%) from 1.25 to 2.25.
- Bond screening:** A sidebar with filters for Country (0 / 180), Sector (0 / 3), Issue type (0 / 2), Currency (0 / 136), Eff. yield (by Indicative Price), % (0 to 100), Duration, years (0 to 100), and Issuer rating (foreign currency).

The footer of the website includes the text "Cbonds data platform overview", the phone number "+7 812 336 97 21", and the email address "pro@cbonds.info".

Reinvestire le cedole su azione stesso sottostante

<u>Emittente</u>	<u>Da</u>	<u>A</u>	<u>Voto</u>
Alphabet (Googe)	Bond 3,375% 2024 \$	Azione Alphabet	8
Axa	Bond t.v. perpetual \$	Azione Axa	6
Ass. Generali	Bond 10,125% perp. €	Azione A. Generali	10
Berkshire H	Bond 4,5% 2045 \$	Azione Berkshire H.	9
Luthansa	Bond 5,125% 2075 €	Azione Lufthansa	7
Omv	Bond 6,25% perp. €	Azione Omv	10
Volkswagen	Vari bond perpetual €	Azione Volkswagen	8

**Reinvestire le cedole da valute emergenti su zero coupon stessa valuta**

<b>Brl / Real brasiliano</b>	<b>Ifc Zc Mg27 Brl</b>
<b>Mxn / Peso messicano</b>	<b>Ifc Zc Ot26 Mxn</b>
<b>Rub / Rublo russo</b>	<b>Ebrd Zc Ge26 Rub</b>
<b>Try / Lira turca</b>	<b>Eib Zc Fb27 Try</b>
<b>Zar / Rand sudafricano</b>	<b>Ebrd Zc Ap27 Zar</b>



**Da cedole in € su Etf hedgiati ad alto rendimento**

<b>Lyxor \$ High Yield Bond Monthly Hedged</b>	<b>Yield 6,4%</b>
<b>Invesco AT1 CoCo Bond Hedged</b>	<b>Yield 5,8%</b>
<b>Xtrackers \$ Emerging Sovereign Hedged</b>	<b>Yield 4,5%</b>

**Oppure su Etf a distribuzione mensile di cedole in € e in \$**

<b>Pimco Bond Eu Sh-Term H.Y.</b>	<b>IE00BD8D5H32</b>	<b>Eur</b>	<b>Yield 2,7% dividendo mensile</b>
<b>Pimco Bond Sh-Term H.Y. Eur Hed</b>	<b>IE00BF8HV600</b>	<b>Eur</b>	<b>Yield 5,3% dividendo mensile</b>
<b>iShares Usd Emerging Markets Bond</b>	<b>IE00B2NPKV68</b>	<b>Usd</b>	<b>Yield 4,6% dividendo mensile</b>

**Da cedole in \$ su Etf in \$ ad alto rendimento**

<b>Invesco US Energy Infrastructure MLP \$</b>	<b>Yield 9,2%</b>
<b>Ubs Global Select Shares Dividend \$</b>	<b>Yield 6,3%</b>
<b>Lyxor High Yield Bond \$</b>	<b>Yield 6,3%</b>
<b>iShares Asia Pacific Shares Dividend</b>	<b>Yield 5,7%</b>

**Da cedole su Etf del settore immobiliare**

<b>iShares US Property</b>	<b>IE00B1FZSF77</b>	<b>Usd</b>	<b>Yield 3,7% dividendo trimestrale</b>
<b>Lyxor Epra/Nareit Developed Europe</b>	<b>LU1812091194</b>	<b>Eur</b>	<b>Yield 3,6% dividendo semestrale</b>
<b>Lyxor Epra/Nareit Global Developed</b>	<b>LU1832418773</b>	<b>Eur</b>	<b>Yield 3,3% dividendo semestrale</b>
<b>iShares Asia Property</b>	<b>IE00B1FZS244</b>	<b>Usd</b>	<b>Yield 2,9% dividendo trimestrale</b>